# The Status of Working Families in Indiana 2009

INDIANA INSTITUTE FOR WORKING FAMILIES



ACTION ASSOCIATION

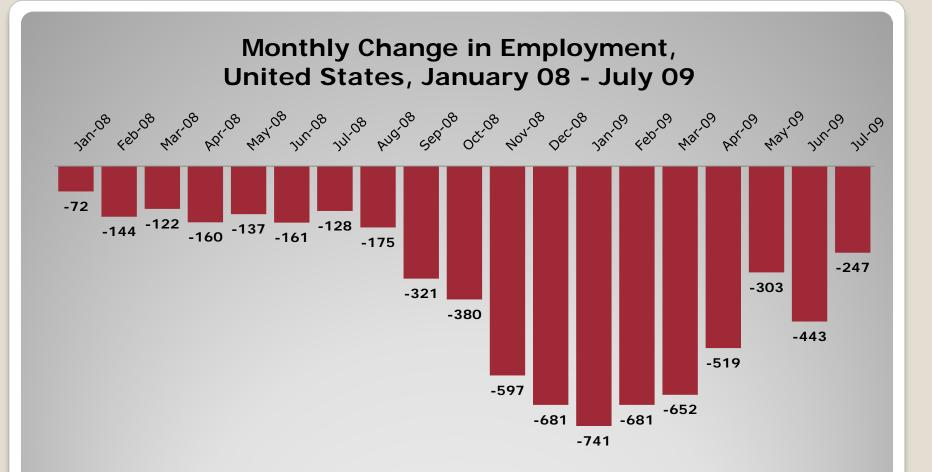
 State-level analysis of economic trends facing Indiana's working families

- Created in partnership with Economic Policy Institute, Economic Analysis & Research Network
- First published in 2004
- Expected release date, November 2009

# **Status of Working Families**

- Housing bubble burst
- December 2007 recession begins
- January 2008 national employment numbers began to fall
- 3 million jobs lost in 2008
- July 2009, 6.6 million Americans jobless.

# **The National Recession**



## **National Employment**

#### Job Loss

- Rising Unemployment
- Loss of Wages
- Loss of Income
- Rising Poverty Rate
- Rising Asset Poverty Rate

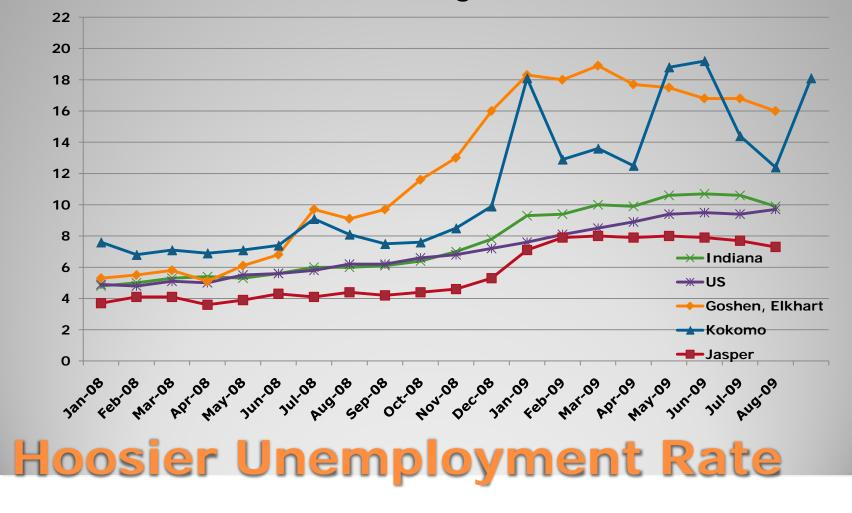
# **Recession's effects on Indiana**

#### Total Nonfarm Employment, Indiana, January 1998-June 2009



# **Indiana Nonfarm Employment**

#### Indiana, USA & Selected Indiana MSAs, Monthly Unemployment Rate, Jan 08-Aug 09



# Annual Hourly Wages, Indiana and US, 2000-2008



## **Annual Median Wage**

#### Annual Median Household Income, US & Indiana, 2000-2008



## Annual Median Household Income

#### Poverty Rates, US & Indiana, 2000-2008 14.0 13.3 13.2 13.0 12.7 13.1 12.7 12.2 12.3 12.0 12.2 11.0 10.8 10.9 10.0 10.1 9.0 ----Indiana -US 8.0

2004

2005

2006

2007

2000

2001

2002

**Annual Poverty Rate** 

2003

#### 10

2008

 Insufficient net worth to subsist at the FPG for three months in the absence of income.

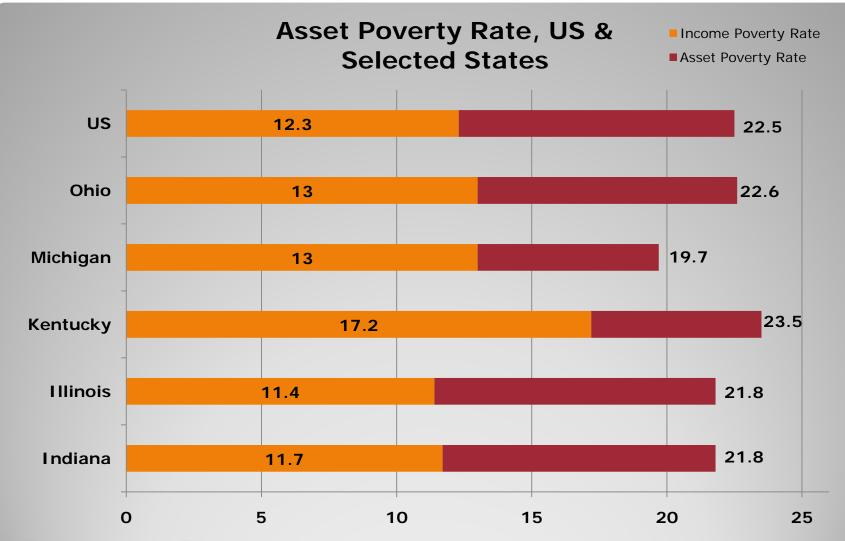


# FPG 2009= \$22,050 Annually Monthly Income= \$1,838 Three months at FPG= \$5,514



- Extreme asset poverty is the measure of households with zero or negative net worth
- Together, asset poverty and extreme asset poverty measures reveal how leveraged and vulnerable households may be, regardless of their earnings.





**Asset Poverty** 

- Job opportunities, wages, and incomes have declined for Indiana's working families
- Poverty and asset poverty rates have increased
- More people are living in poverty today than in 2008
- The full effects of the recession are yet to be seen

## Status of Indiana's Working Families

## What's Happening in your area?

# **Local Perspective**

- Expected Release November
- Indiana's economy and shifting economic base
- Composition of Indiana's labor force
- Poverty rates and access to safety net of social services
- Recommendations to improve economic conditions for Indiana's working families

## Status of Working Families in Indiana 2009

Indiana Institute for Working Families 1845 W. 18<sup>th</sup> Street Indianapolis, IN 46202 <u>www.incap.org</u>

Indiana Institute for Working Families